

ActivityTools for Microsoft CRM 4.0

User's Guide

(How to use ActivityTools for Microsoft CRM 4.0)

Table of Contents

1	WELCOME	3
2	USER'S GUIDE	4
Introduction		4
The signature window		4
The email window		5
Email Preview		6
Activity Tool		8
My Queues		10
My Activities		11
Sales Literature		12
Spellchecking		13
Options MyEmails		15
Options "My Activities"		16
3	CONTACT	17

1 Welcome

Welcome to the help for **ActivityTools for Microsoft CRM 4.0**. This document will show you the functionality and features of the ActivityTools.

If you need to reach us, see the contact page

2 User's Guide

Introduction

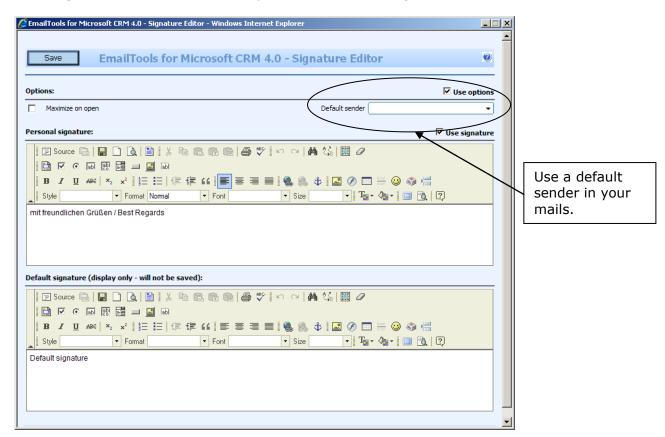
ActivityTools is an enhancement for Microsoft CRM 4 that is designed to provide an email signature feature. Some email options and display options for Microsoft CRM 4.0 mailing-procedures.

The product enables you to have Microsoft CRM 4.0 mails automatically supplied with either a personal signature or a default signature and have a sender ID prefilled into the mail form.

Additionally it's capable of showing up an activity-preview, displaying information of activities, saved to an CRM-record (e.g. Account, Contact) within one window.

The signature window

<Settings><Users><"Username"> press Button [EmailSignature]

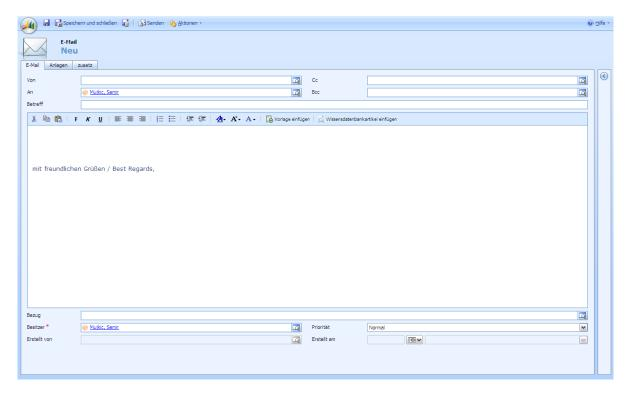


This editor allows you to format the text the way you want.

In this window you can have a look at your default signature, which is fully accessible to accelerate the creation of your own signatures in either plaintext or directly in HTML. The default sender offers a dropdown list of all users and queues accessible to you.

Checking the "Maximize on open" feature makes the e-mail window full screen, when opened.

The email window

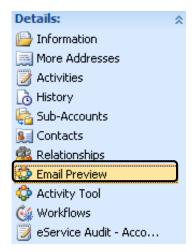


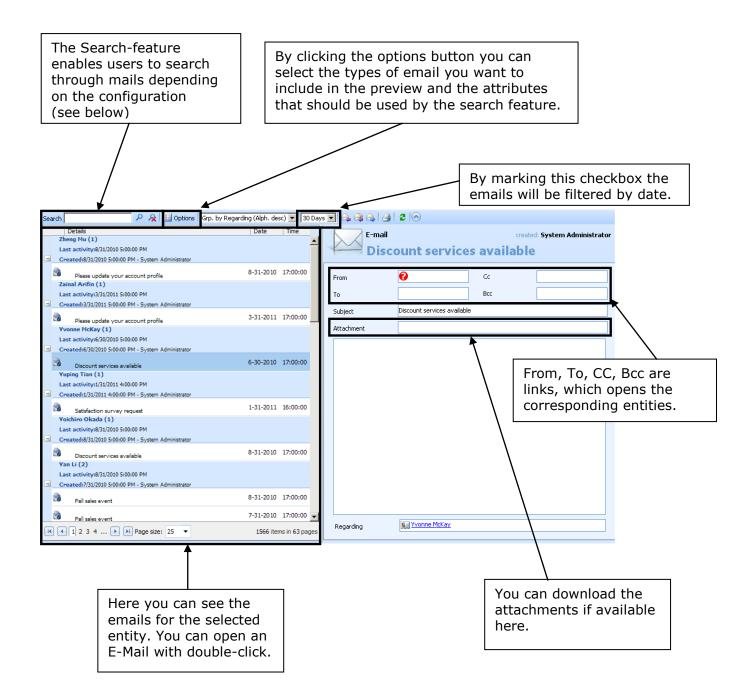
Having provided the required information, the Microsoft CRM 4.0 Email window opens full screen, and is supplied with the default sender and the signature desired.

If no personalized settings and signatures are provided, ActivityTools for Microsoft CRM 4.0 uses a default signature and setting.

Email Preview

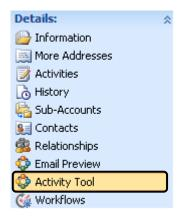
Depending on the setup, "Email Preview" is now available for several entities. The Preview can easily be accessed through the new menu-entry "Email Preview"

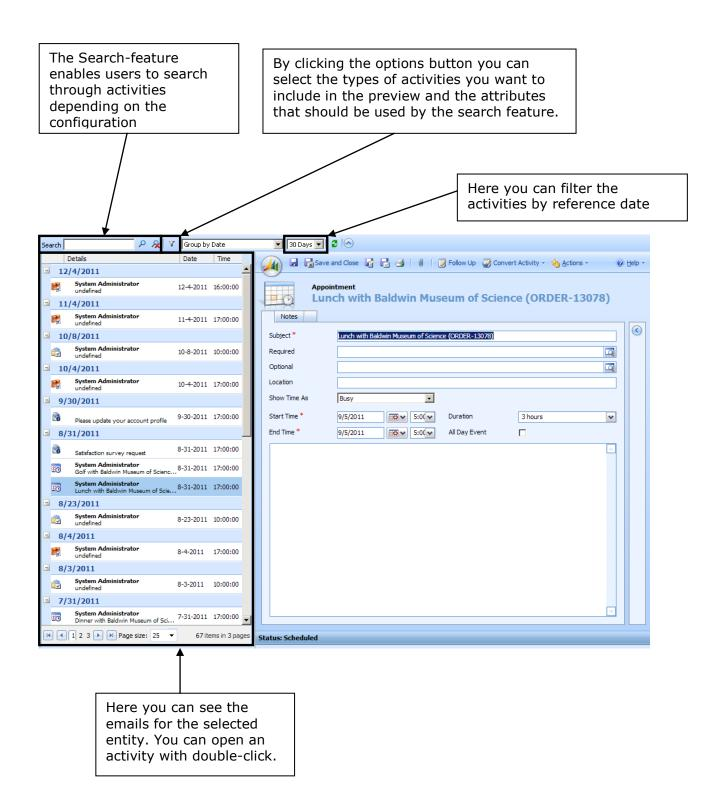




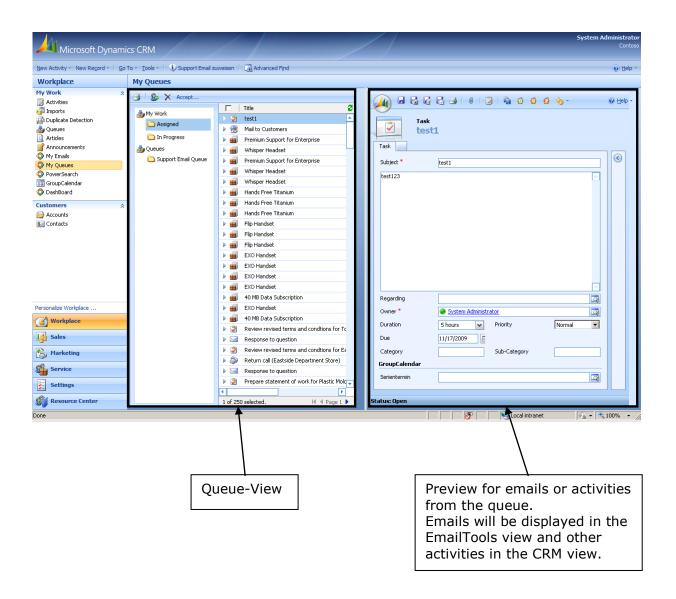
Activity Tool

Depending on the setup, "Activity Tool" is now available for several entities. The Preview can easily be accessed through the new menu-entry "Activity Tool"

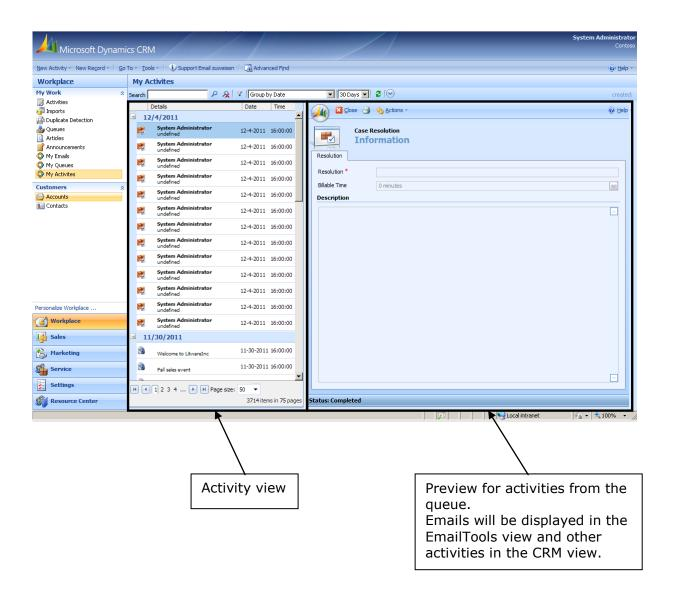




My Queues

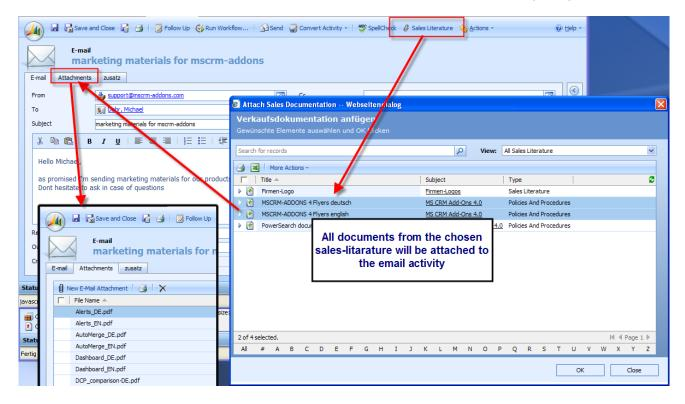


My Activities



Sales Literature

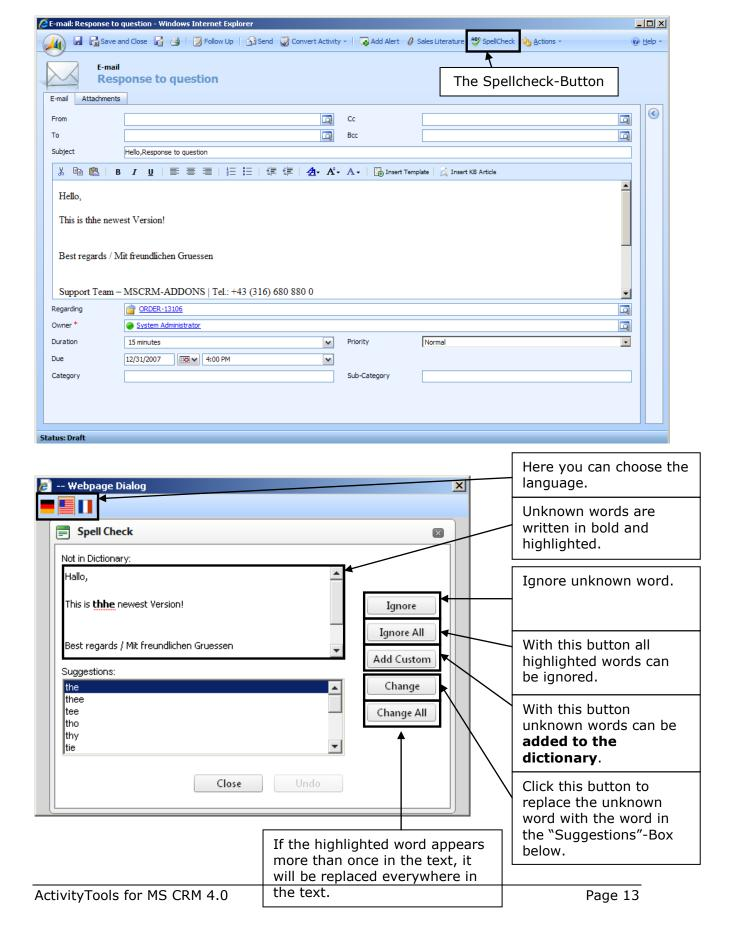
Sales literature can be attached to emails via a new button in the menubar quickly.



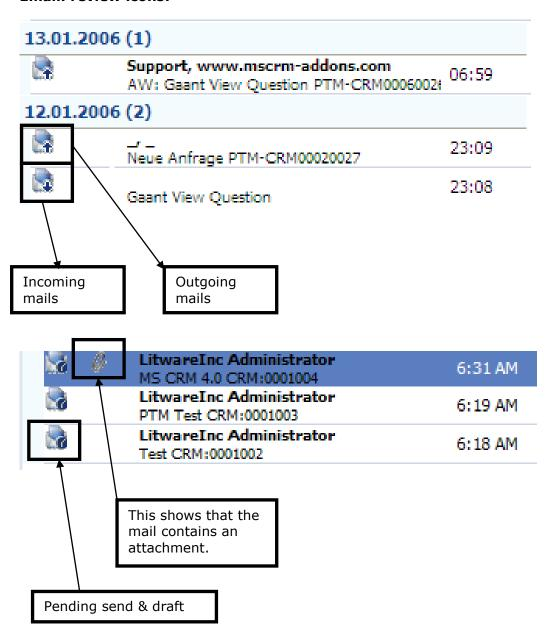
Spellchecking

Spellchecking provides the possibility to find and correct mistakes in the content of emails.

Supported languages: French, English, German



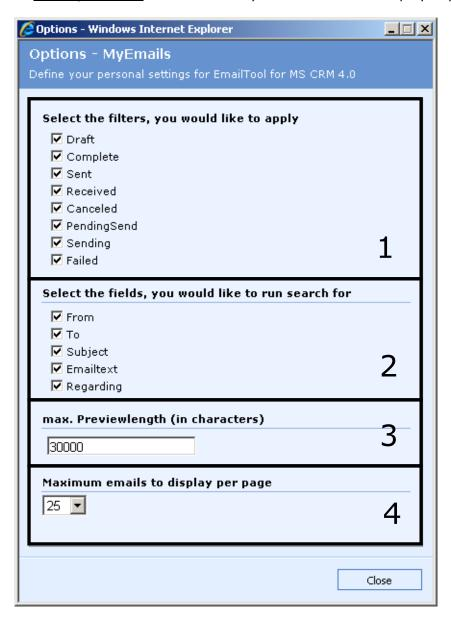
EmailPreview icons:



Options MyEmails

Basically there are four settings:

- 1. **Filters:** Select the types of email you want to include in the preview.
- 2. **Search:** Select the attributes of the e-mail entity which should be used by the search routine.
- 3. **Previewlength:** Enter how many characters to be displayed in the preview.
- 4. Mails per site: Select how many emails should be displayed per page.

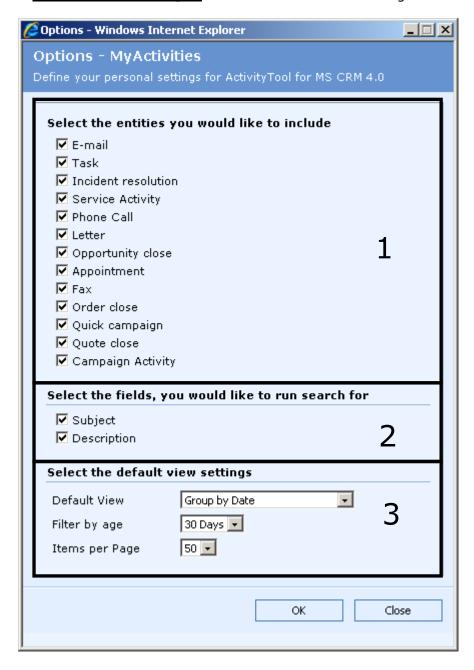


All changes will be saved to the settings entities for each user separately. This enables users to personalize the preview to fit their needs

Options "My Activities"

Basically there are three settings:

- 1. Filters: Select the entities you would like to include
- 2. **Search:** Select the fields, you would like to run search for.
- 3. **<u>Default view settings</u>**: Select the default view settings



All changes will be saved to the settings entities for each user separately. As for the Email preview, this enables users to personalize the preview.

3 Contact

If you have questions to the product send a Email to support@mscrm-addons.com

PTM EDV-Systeme GmbH, Bahnhofsgürtel 59 8020 Graz, Austria

Tel +43 316 680-880-0 Fax +43 316 680-880-25 www.ptm-edv.at www.mscrm-addons.com